Why Buy MTI?

1. Heightened Care Experience

Provide patients and caregivers with the care experience they'll love by using MTI's innovative ADA compliant chairs featuring easy patient access, enhanced caregiver ergonomics, and smooth and ultra-quiet movements which set the patient at ease throughout the care experience.

2. Improve Patient Outcomes

Better outcomes are more attainable when care is provided using the world's most advanced equipment from MTI which help patients feel safe, comfortable and at ease.

3. Patient and Caregiver Safety

Low entry/exit heights on MTI's ADA compliant chairs ease access for all patients and empower patients with disabilities to transfer themselves while reducing the risk of injury and fatigue to healthcare workers.

4. Low Total Cost of Ownership

Reduce downtime and operating costs with durable MTI products that are designed for quick and easy service and repairs to optimize efficiency.

5. Highest Quality on the Market

MTI manufactures only the highest quality products, providing long-lasting equipment rated to ensure reliable care for even the heaviest patients and high volume use.

6. Affordable Innovation

MTI has launched 11 next-generation, technically innovative chairs in the last five years with features like patented SmartTech™ and ComfortSync™ technologies, which are often lower cost than outdated competitive products.

7. Designed for the Specialist

Based on the feedback from specialists, MTI has designed a complete offering of exam/procedure room equipment with the features and functions specialists really need.

528/529 Podiatry/ **Wound Care Chairs**



Seat Height Range 18.75" - 39" (529), 21" fixed (528)

Seat Width 24"

Patient Capacity 725 lbs

Programmable 4 **Positions**

Base Options Standard or swivel Controls 4-function (529), 3-function (528),

programmable foot control, optional hand control

Legrest Design Fixed angle w/11" powered extension Standard Armrests Removable slide-back patient arms



725 lb Patient Capacity

Standard Features Include:

- ADA Compliant* (529)
- Power lift (not on 528)
- Power back
- Power tilt
- 11" independent power foot Programmable home extension
- Aseptic stainless steel debris trav
- SmartTech[™] and ComfortSync[™] technology
- Removable upholstery
- Soft Start/Stop
- ADA Compliant home
- G2 Accessories & Colors

- Power lift Power back
 - Power tilt

ADA Compliant*

Standard Features Include:

- extension

Seat Height Range 18.75" - 39"

Seat Width 30"

Patient Capacity 850 lbs

Positions

Base Options Standard

Programmable 4

529W Bariatric Podiatry/

Wound Care Chair

- 11" independent power foot
- Aseptic stainless steel debris tray

SmartTech[™] and ComfortSync[™] technology

Controls 4-function programmable foot control,

optional hand control

Wound Care

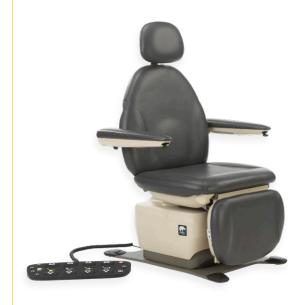
Legrest Design Fixed angle w/11" powered extension

Standard Armrests Removable slide-back patient arms

- Removable upholstery Soft Start/Stop Power tilt
- Programmable home
- G2 Accessories & Colors

850 lb Patient Capacity

550 Podiatry/ **Wound Care Chair**



Seat Height Range 18.75" - 39" Seat Width 25"

Patient Capacity 725 lbs Programmable 4 Positions

Base Options Standard, swivel or mobile

Controls 4-function programmable foot control, optional hand control

Legrest Design Independent footrest & powered leg extension

Standard Armrests Removable slide-back patient arms





Standard Features Include:

- ADA Compliant*
- Power lift

power extension

SmartTech™ and

- Power back
- ADA Compliant home

headrest

840 **Stretcher Bed**



Seat Height Range 18.75" - 37"

Seat Width 25"

Patient Capacity 725 lbs

Programmable 4 Positions

Base Options Mobile Controls Includes sealed membrane

hand control Legrest Design Independent footrest & powered

leg extension

Standard Armrests Multiple optional arm configurations







• Deep Oval or Ophthalmic

2 Lithium-ion batteries & a

articulating headrest

desktop charger

Programmable home

 ADA Compliant home G2 Accessories & Colors

Soft Start/Stop

725 lb Patient Capacity



Standard Features Include:

ADA Compliant*

power extension

Battery or AC powered

- Power lift Power back
- Foot Accessory Splines
- Soft Start/Stop Programmable home

Removable upholstery

- Power tilt Power foot w/7" independent
 ADA Compliant home Power foot w/7" independent
 Removable upholstery
 - G2 Accessories & Colors
- ComfortSync[™] technology Lockable steering casters Rectangular non-articulating SmartTech™ and ComfortSync[™] technology

725 lb Patient Capacity

Surgery Chair



Seat Height Range 19" - 35" Seat Width 21.5"

Patient Capacity 650 lbs Programmable 4 **Positions**

Base Options Standard, swivel or mobile **Controls** Choice of either hand

or foot control Legrest Design Comfortable fixed angle

Standard Armrests Multiple optional arm configurations

650 lb Patient Capacity



Standard Features Include:

 Power lift base with 16" of vertical travel and a 19" entry substrates

All steel frame and cushion

- · Power back
- Power tilt
- Multiple IV/Surgery and
- patient arms available G1 Accessories & Colors





improve patient outcomes, increase caregiver safety and efficiency, and reduce operating costs through intuitively-designed, ADA-compliant and feature-rich specialized medical and dental exam room equipment.

MTI helps specialty physicians

























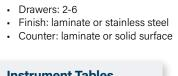




MTI Products

Cabinets

- Types of Cabinets: 9
- Countertop Height: 33.5 41.5"
- Width: 25-35.5"
- Drawers: 2-6
- Counter: laminate or solid surface



-

Instrument Tables

- Locking casters
- Counter Finish:
- Counter Size: 23.75" x 39"

laminate or solid surface

- or 24.75" x 40" 17.5" vertical adjustment
- Optional pull-out tray



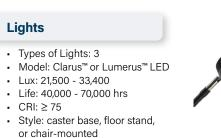
- Types of Stools: 12
- · Controls: hand or foot
- Height: 18.25-28.75"
- Seat Diameter: 16.5"
- Backrest Options: none, ergo, curved body or twin arms
- Weight Capacity: 225-350 lbs.



- Types of Chairs: 2
- Seat Height: 17.75"
- Seat Width: 18.4"
- · Backrest: ergonomic Weight Capacity: 425 lbs.
- · Arms: with or without
- Adjustable leveling feet

Lights

- or chair-mounted



829/830 **Procedure Chairs**



Seat Height Range 18.75" - 39"

Seat Width 22" (829) or 25" (830)

Patient Capacity 725 lbs

Programmable 4

Positions

Base Options Standard, swivel or mobile Controls Includes both hand

and foot controls

Legrest Design Independent footrest & powered leg extension

Standard Armrests Multiple optional arm configurations











Removable upholstery

Programmable home

ADA Compliant home

Soft Start/Stop



Standard Features Include:

- ADA Compliant*
- Power lift
- Power back
- Power tilt
- Power foot w/7" independent
 G2 Accessories & Colors power extension

725 lb Patient Capacity

- SmartTech[™] and
- ComfortSync™ technology
- Oval articulating headrest

463/464 **Exam/Procedure Chairs**



Seat Height Range 18.75" - 37" Seat Width 21"

Patient Capacity 725 lbs

Programmable 4 Positions

Base Options Swivel

Controls EasyView[™] chair back mounted

membrane switches

Legrest Design Leg rest rises as back is reclined Standard Armrests Removable slide-back patient arms











Ophthalmology Plastic Surgery

725 lb Patient Capacity

Standard Features Include:

- ADA Compliant*
- Power lift
- Power back & ComfortSync™
- coordinated foot Power tilt (only on 464)
- SmartTech[™] and ComfortSync[™] technology

- Oval articulating headrest Removable upholstery
- Soft Start/Stop

G2 Accessories & Colors

- Programmable home ADA Compliant home
 - Removable upholstery

Power back and

coordinated foot

Power lift

461

Exam Chair

Ophthalmology Plastic Surgery Oral/Maxillofacial Standard Features Include:

Controls EasyView™ chair back mounted

membrane switches

Legrest Design Leg rest rises as back is reclined

550 lb Patient Capacity

- Flip-up floating patient arms Soft Start/Stop
- 2 dynamic programmable positions
- 21" wide seat
- Coordinated back & leg rest
 Home button Oval articulating headrest

Seat Height Range 21"-38"

Programmable 2

Seat Width 21"

Patient Capacity 550 lbs

Positions

Base Options Swivel top

Standard Armrests Flip-up floating arms

- G2 upholstery colors

Exam Chair

403



Seat Height Range 21"-38" Seat Width 21"

Patient Capacity 550 lbs Programmable 2

Positions Base Options Swivel top

Controls EasyView[™] chair back mounted membrane switches

Legrest Design Fixed looped footrest Standard Armrests Flip-up floating arms



550 lb Patient Capacity

Standard Features Include:

- Power lift
- Power back
- 21" wide seat Fixed leg position
- Oval non-articulating headrest
- Removable upholstery
- Flip-up floating patient arms
- Soft Start/Stop • 2 dynamic programmable

G2 upholstery colors

positions

Home button

 Rounded and molded side panels and edges

vacuum system

 Concealed heavy-duty door hinges

safety and durability

 Dual accessory electrical outlets located inside cabinet . Choice of 2 instrument heads

ENT Cabinets

STAPILE 2 1

Y

Cabinet Models 5

Standard Features Include:

Control panel with easy to

use single switch vacuum/

pressure operation and

auxiliary switch control

Height Range 33" - 41.5"

Drawers 5 - 6

Doors 2-3

Width 25" or 35.5"

Pressure Systems Internal or central pressure

Vacuum Systems Standard or high volume internal or

Total component modularity

· Waste drop hole on wider

models to aid in the safe

sterile disposal of waste

Configurable countertops

Dual rechargeable instrument

wells or transformer with

corded handles

dexterity

with plug and play

components

central vacuum

Finish Options Laminate or stainless steel

Industrial-rated pressure and Latex safe (latex-free)

Depth Options 18" or 21"

__

 Lower cabinet bumper for Right or left hand hose www.mti.net

Request a Quote

Contact Us Today

sales@mti.net



Scan the code to let us know the product(s) in which you are interested and we will follow-up quickly to connect you with a representative and get you a quote.

+1 (800) 924-4655 (US/Canada)

+1 (801) 875-4999 (International)

Book a Virtual Live Demo



Scan the code to schedule a virtual live demo where you can see your ideal MTI solutions in action and ask guestions, one-on-one, with the experts.

Product Patents: 10632037, 10898402, 7862123, 8480172, 9125495, and/or 9782319

Medical Technology Industries

Specialized Equipment for Specialty Healthcare

